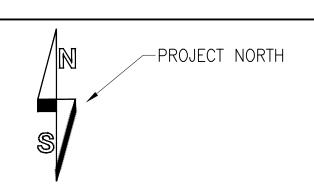
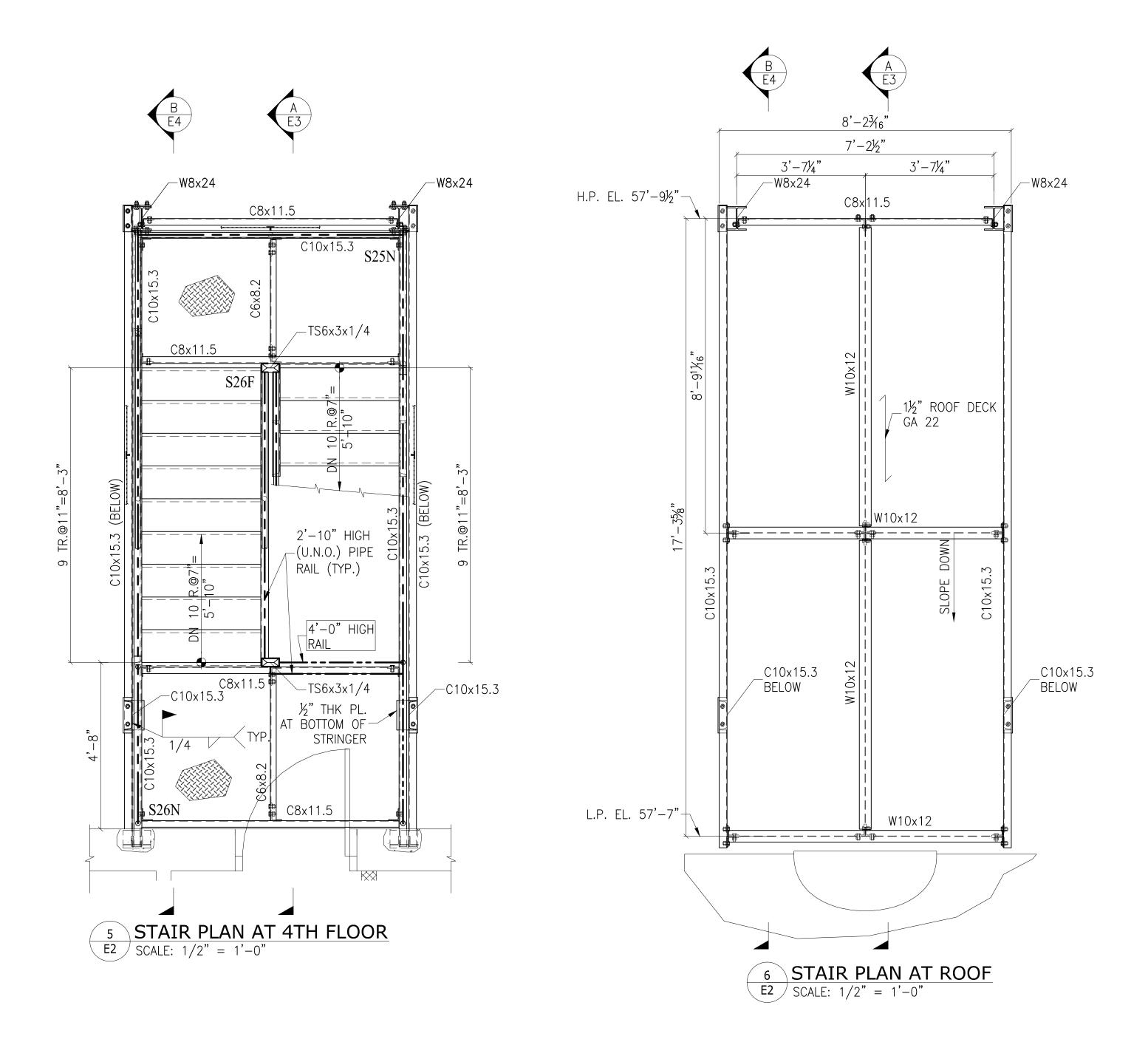


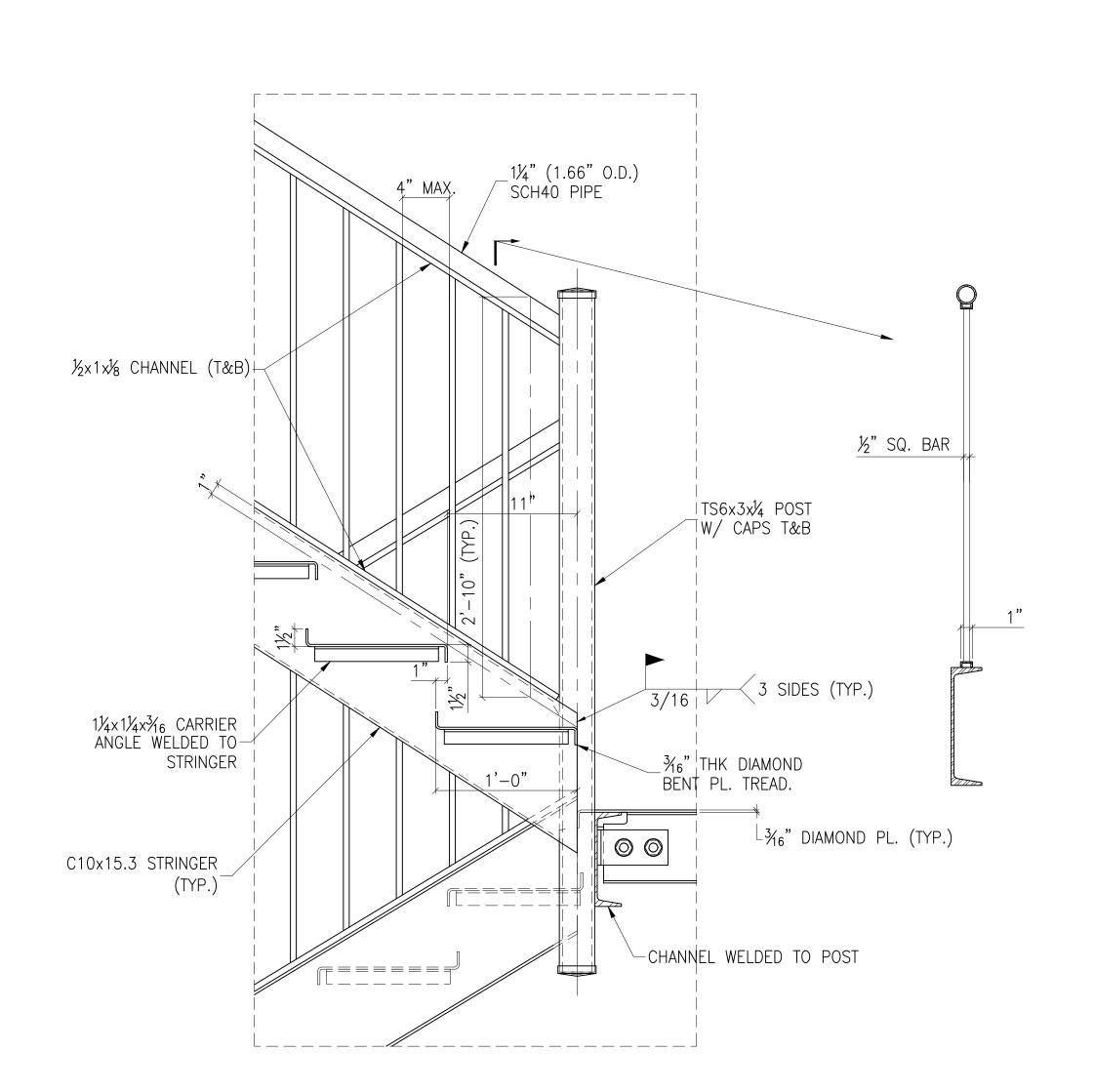
APPROVER: PLEASE VERIFY DIMENSIONS, ELEVATIONS AND INFORMATION SHOWN ON THIS DRAWING

STEEL CONTRACTOR: PLEASE VERIFY
ALL DIMENSIONS,
ELEVATIONS AND INFORMATION
SHOWN ON THIS DRAWING
BEFORE FABRICATION

MATERIAL: W SHAPES A992-50 TUBES: ASTM A500 GR. B CHANNELS AND FITTINGS: A36 BOLTS: 3/4"ø A325 N (UNO)			DENAMAN CO. INC. IRON WORKS		
HOLE	LES: 13/16"ø (UNO)		PROJECT: ALTERATION OF 273 WILLOUGHBY AVENUE		
WELD: E70XX ELECTRODES			TITLE: STAIR B PLANS		
PAINT:	AS PER SF	PECIFICATION	LOCATION: 273 WILLOUGHBY AVENUE		
	REVIS	SIONS	ENGINEER:		
No.	DATE	REMARKS	ARCH.: CATANIA-NACK ARCHITECTS		
			STEEL DETAILER: NYacad, Inc.	DRAWING	
			www.nyacad.com ph. (646)369-9006	L 1	
			DRAWN BY: A.B. DATE: 7/20/10		

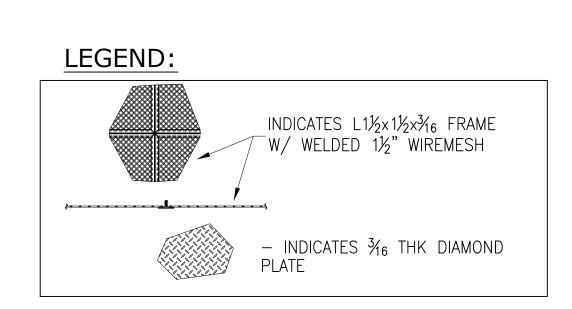






c TYP. RAIL, TREAD AND STRINGER DETAIL

E2 SCALE: 1 1/2" = 1'-0"



APPROVER: PLEASE VERIFY DIMENSIONS, ELEVATIONS AND INFORMATION SHOWN ON THIS DRAWING

STEEL CONTRACTOR: PLEASE VERIFY
ALL DIMENSIONS,
ELEVATIONS AND INFORMATION
SHOWN ON THIS DRAWING
BEFORE FABRICATION

MATERIAL: W SHAPES A992-50 TUBES: ASTM A500 GR. B CHANNELS AND FITTINGS: A36 BOLTS: 3/4"ø A325 N (UNO) HOLES: 13/16"ø (UNO) WELD: E70XX ELECTRODES PAINT: AS PER SPECIFICATION REVISIONS			DENAMAN CO. INC. IRON WORKS	
			PROJECT: ALTERATION OF 273 WILLOUGHBY AVENUE	
			TITLE: STAIR B PLANS & SECTION	
			LOCATION: 273 WILLOUGHBY AVENUE	
			ENGINEER:	
No.	DATE	REMARKS	ARCH.: CATANIA-NACK ARCHITECTS	
			STEEL DETAILER: NYacad, Inc.	DRAWING
			www.nyacad.com ph. (646)369-9006	E 2
			DRAWN BY: A.B. DATE: 7/20/10	

